

# Multi-Port RS-232/422/485 PCI Express Mini Card Data Sheet

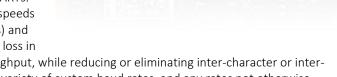
MODELS MPCIE-COM-4SM, MPCIE-COM-4S, MPCIE-COM232-4 AND MPCIE-COM-2SM, MPCIE-COM-2S, MPCIE-COM232-2

#### **FEATURES**

- PCI Express Mini Card (MPCIe) type F1, with Latching I/O connectors
- FOUR AND TWO-PORT MPCIE SERIAL CARDS WITH OPTIONAL DB9M CONNECTIVITY
- FOUR SOFTWARE SELECTABLE SERIAL TYPES: RS-232, RS-422, AND RS-485 (2WIRE & 4WIRE)
- "SM" MODELS SUPPORT ALL 3 SERIAL TYPES. "S" MODELS SUPPORT RS-422 AND RS-485
- HIGH PERFORMANCE 16C950 CLASS UARTS WITH 128-BYTE FIFO FOR TX AND RX BUFFERING
- SUPPORTS DATA COMMUNICATION RATES TO 921.6KBPS IN RS232 AS HIGH AS 3MBPS IN
  DIFFERENTIAL MODES 16MHz WITH CUSTOM CRYSTAL OPTION
- PORT-BY-PORT FIELD SELECTABLE TERMINATION FOR RS422 & RS485 APPLICATIONS
- VIRTUALLY ANY CUSTOM BAUD RATE MAY BE CONFIGURED BY THE USER VIA REGISTER SETTINGS, NO CUSTOM OSCILLATOR NEEDED
- ±15kV ESD PROTECTION ON ALL SIGNAL PINS
- SUPPORTS CTS, RTS, 9-BIT DATA MODE, HALF-DUPLEX AND FULL-DUPLEX COMMUNICATIONS
- ROHS AND INDUSTRIAL TEMP (-40°C TO 85°C) BOTH STANDARD



The mPCIe-COM-4SM family of cards feature high performance 16C950-class UARTs. Available in 4-port and 2-port versions, each port is capable of communication speeds up to 921.6kbps in RS-232 (differential modes support speeds as high as 3Mbps) and has 128-byte deep transmit and receive FIFOs. Large FIFOs protect against data loss in



multitasking operating systems, reduce CPU utilization, and improve data throughput, while reducing or eliminating inter-character or interpacket pauses. The advanced integrated circuit with pre-scalar supports a wide variety of custom baud rates, and any rates not otherwise achievable can be supported via a custom factory-installed crystal oscillator (up to 16Mbps!).

RS-232, RS-422, or RS-485 can be software selected, per port, and the selection is stored in non-volatile memory for future use. If you don't need that much flexibility you can order versions with only RS422/485 or even pure RS232. The RS232 ports provided by the card are 100% compatible with every other industry-standard serial COM device, supporting TX, RX, RTS, and CTS. RS422 mode uses the same transceivers as the RS-485 specification, allowing perfect 4-wire RS-422 and RS-485 compatibility – and the device supports full-duplex RS-485 4-wire.

Communication is possible either with custom application software, with off-the-shelf applications (such as HyperTerminal), or with provided samples and utilities, including WinRISC<sup>™</sup> ("Windows Really Incredibly Simple Communication").

The serial ports on the device are accessed using a low-profile, latching, 6-pin Hirose connector. Optional breakout cables are available, and bring each port connection to a panel-mountable DB9-M connector.

#### SPECIAL ORDER

Please contact ACCES with your precise requirement. Examples of special orders would be custom oscillators, conformal coating, custom software or product labelling, and more. We will work with you to provide *exactly* what is required.

#### ACCESSORIES



ADAP-9 DB-9 Screw Terminal AccessorymPCle-HDW-KIT2 2mm mounting hardwaremPCle-HDW-KIT2.5 2.5mm mounting hardware

30.00 mm 48.05 mm 2.90 mm

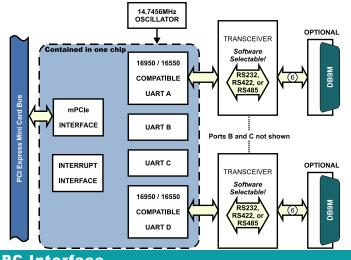
#### SOFTWARE

A complete driver support package is provided including an easy-to-use Windows terminal program for testing your COM ports. This simplifies the verification of proper COM port operation. The card installs as standard COM ports in all operating systems including DOS, Linux (including Mac OS X) and 32-bit and 64-bit Windows. Additional drivers may be available for a wide variety of operating systems including Windows CE, please contact the factory for compatibility with your specific OS.





## Multi-Port RS-232/422/485 PCI **Express Mini Card Data Sheet**



#### **PC Interface**

PCI Express Mini Card Type F1 "Full Length" V1.2

Communications interface				
Connector	1/0	Hirose DF57-6P-1.2V		
		6-pin, latching		
	Mating	Hirose DF57H-6S-1.2C		
Serial Ports		4 (or 2)		
software selected	-4SM (-2SM)	RS-422, RS-485, and RS-232		
serial type	-4S (-2S)	RS-422 and RS-485		
(per port, stored	232-4 (232-2)	RS-232 only		
in EEPROM)				
UART		Quad 16C950		
	FIFO	128-byte transmit & receive		
Baud Rates		up to 921.6k baud in RS-232		
		up to 3MBaud in differential modes		
		advanced-prescaler allows a wide		
		variety of unusual baud rates to be		
		achieved. Up to 16Mbps via custom		
		crystal option		
Character length		5, 6, 7, 8 bits (contact factory for		
		assistance with 9-bit data)		
Parity		Even, Odd, None, Mark, Space		
Stop Interval		1, 1½, 2 bits		
Flow Control	RS-232	RTS/CTS, Xon/Xoff, None		
	RS-422, RS-485	Xon / Xoff. None		

#### **Environmental**

Temperature	Operating -40° to 85°C
	Storage -65° to 150°C
Humidity	5% to 95%, non-condensing
Power required	+3.3VDC @ 1.6W (typical)
ESD Protection	±15kV on all signal pins
	(IEC 61000)

### Mating Position above Push the contact-portion Push down to and match alignment insert the cable side side into place **Un-Mating** Continue lifting, the Pull up to release the reinforced lock is Engage lever . simple lock

6.4 grams

Length 50.95mm (2.006")

Width 30.00mm (1.181")

DB-9 Male Pin	232	422	485
1		Tx-	
2	RX	Tx+	
3	TX	Rx+	Rx/Tx+
4	$RTS^{1}$	Rx-	Rx/Tx-
5	GND	GND	GND
6			
7	RTS	Rx-1	
8	CTS		
_			

**Physical** 

Weight

Size

Hirose 6-pin	232	422	485
1	GND	GND	GND
2	Tx	Rx+	Rx/Tx+
3	Rx	Tx+	
4	RTS	Rx-	Rx/Tx-


CTS

Note 1: pin 4 and pin 7 are

connected.

Signal Definitions		
Signal	Meaning	
	no connect	
RX	Receive Data	
TX	Transmit Data	
GND	Signal Ground	
RTS	Request To Send	
CTS	Clear To Send	
Tx-	Diff. full-duplex TX -	
Tx+	Diff. full-duplex TX+	
Rx+	Diff. full-duplex Rx+	
Rx-	Diff. full-duplex Rx-	
Rx/Tx+	Diff. half-duplex +	
Rx/Tx-	Diff. half-duplex -	
Rx- RTS	Pin 4 and pin 7 are connected, so these signals are duplicates to be ignored.	

#### DSub 9-pin Male



#### **ORDERING GUIDE**

mPCle-COM-4SM	4-port, RS-232, -422, and -485 PCI Express Mini Card
mPCle-COM-2SM	2-port, RS-232, -422, and -485 PCI Express Mini Card
mPCle-COM-4S	4-port, RS-422, and -485 PCI Express Mini Card
mPCle-COM-2S	2-port, RS-422, and -485 PCI Express Mini Card
mPCle-COM232-4	4-port RS-232 PCI Express Mini Card
mPCle-COM232-2	2-port RS-232 PCI Express Mini Card
SHIPS STANDARD WI	TH INDUSTRIAL OPERATING TEMPERATURE AND ROHS