

LMP-1002G-SFP Series

10-Port Industrial Gigabit PoE+ Managed Ethernet Switch, w/8*10/100/1000Tx (30W/Port) + 2*100/1000 SFP







Features

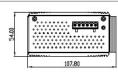
- ► Supports 8*10/100/1000Tx IEEE 802.3at/af Compliant with 30W/Port and 2*100/1000 SFP Slots for Fiber Connections
- ▶ Network Redundancy: STP/RSTP/MSTP, and G.8032 ERPS (Recovery Time <50ms)
- Supports IPv4/IPv6, and DHCP Option 66/67/82
- ► Supports Modbus/TCP protocol for Device Management and Monitorina
- Configuration: Web Console, Telnet, CLI Command
- ▶ IGMP v1/v2 for Multicast Traffic Filtering
- ► QoS (IEEE802.1p/1Q), CoS/ToS to Increase Determinism
- ► IEEE802.1Q VLAN for Easy Network Planning
- Enhanced Network Security with IEEE802.1X, SNMP v1/v2c/v3, HTTPS, and SSH/SSL
- ▶ Auto Warning by Exception through E-mail, Relay Output
- Support RMON Function for Efficient Network Monitoring
- Support Port Mirroring for Online Diagnostic
- 5-Year Warranty

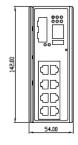
INTRODUCTION

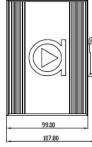
Antaira's LMP-1002G-SFP series is a 10-port industrial Gigabit PoE+ managed Ethernet switch embedded with 8*10/100/1000Tx Ethernet ports that support IEEE802.3at/af for a maximum of 30W/port, and 2*100/1000 dual rate SFP slots for Gigabit fiber connections. It is a fully manageable Layer 2 Ethernet switch that is pre-loaded with a user-friendly web management console design. It supports the ring network redundancy function using the market's open standard ITU-T G.8032 ERPS (Ethernet Ring Protection Switch) protocol that has a <50ms network recovery time. The advanced network filtering and security functions, such as, IGMP, VLAN, QoS, SNMP, RMON, Modbus TCP, and 802.1X/HTTPS/SSH/SSL increase determinism and improve network management for remote SCADA systems or control networks.

The LMP-1002G-SFP series is IP30 rated and DIN-rail mountable. There are also two wide operating temperature models for either a standard temperature range (STD: -10°C to 70°C) or an extended temperature range (EOT: -40°C to 75°C). It also provides high EFT and ESD protection for industrial networking applications, such as, power/utility, water wastewater, oil/gas/mining, factory automation, security surveillance, ITS and any other outdoor or harsh environment.

DIMENSIONS













SPECIFICATIONS

Technology	
Standards	IEEE 802.3 10Tx Ethernet IEEE 802.3u 100Tx Fast Ethernet IEEE 802.3ab 1000Tx Gigabit Ethernet IEEE 802.3z Gigabit Fiber IEEE 802.3x Flow Control for Full Duplex IEEE 802.3ad for Port Trunk with LACP IEEE 802.3at/af PoE (Power-over-Ethernet) IEEE 802.1d STP (Spanning Tree Protocol) IEEE 802.1w RSTP (Rapid Spanning Tree Protocol) IEEE 802.1s MSTP (Multiple Spanning Tree Protocol) ITU-T G.8032/Y.1344 ERPS (Ethernet Ring Protection Switch) Protocol IEEE 802.1Q for VLAN Tagging IEEE 802.1x for Network Authentication IEEE 802.1p QoS/CoS Protocol for Traffic Prioritization
Protocol	IGMPv1/v2, SNMPv1/v2c/v3, TFTP, SNTP, SMTP, RMON, HTTP, HTTPS, Telnet, Syslog, DHCP Option 66/67/82, SSH/SSL, Modbus/TCP, LLDP, IPv4/IPv6
Switch Properties	
Switch Architecture	Back-Plane (Switching Fabric): 10.0Gbps
Configuration	Web Console, Telnet, CLI
Processing Type	Store-and-Forward
Processing Type Flow Control	Store-and-Forward IEEE 802.3x for full duplex mode, back pressure for half duplex mode
<u> </u>	IEEE 802.3x for full duplex mode, back pressure for half duplex mode 14,880pps for 10Base-T Ethernet 148,800pps for 100Base-T Fast Ethernet
Flow Control	IEEE 802.3x for full duplex mode, back pressure for half duplex mode 14,880pps for 10Base-T Ethernet
Flow Control Transfer Rate Packet Buffer Jumbo Frame	IEEE 802.3x for full duplex mode, back pressure for half duplex mode 14,880pps for 10Base-T Ethernet 148,800pps for 100Base-T Fast Ethernet 1,488,000pps for Gigabit Ethernet 4 Mbits 9.6K
Flow Control Transfer Rate Packet Buffer Jumbo Frame MAC Table Size	IEEE 802.3x for full duplex mode, back pressure for half duplex mode 14,880pps for 10Base-T Ethernet 148,800pps for 100Base-T Fast Ethernet 1,488,000pps for Gigabit Ethernet 4 Mbits 9.6K 8K
Flow Control Transfer Rate Packet Buffer Jumbo Frame MAC Table Size VLAN Group	IEEE 802.3x for full duplex mode, back pressure for half duplex mode 14,880pps for 10Base-T Ethernet 148,800pps for 100Base-T Fast Ethernet 1,488,000pps for Gigabit Ethernet 4 Mbits 9.6K 8K 1 ~ 4094
Flow Control Transfer Rate Packet Buffer Jumbo Frame MAC Table Size VLAN Group IGMP Group	IEEE 802.3x for full duplex mode, back pressure for half duplex mode 14,880pps for 10Base-T Ethernet 148,800pps for 100Base-T Fast Ethernet 1,488,000pps for Gigabit Ethernet 4 Mbits 9.6K 8K
Flow Control Transfer Rate Packet Buffer Jumbo Frame MAC Table Size VLAN Group	IEEE 802.3x for full duplex mode, back pressure for half duplex mode 14,880pps for 10Base-T Ethernet 148,800pps for 100Base-T Fast Ethernet 1,488,000pps for Gigabit Ethernet 4 Mbits 9.6K 8K 1 ~ 4094
Flow Control Transfer Rate Packet Buffer Jumbo Frame MAC Table Size VLAN Group IGMP Group Port Interface	IEEE 802.3x for full duplex mode, back pressure for half duplex mode 14,880pps for 10Base-T Ethernet 148,800pps for 100Base-T Fast Ethernet 1,488,000pps for Gigabit Ethernet 4 Mbits 9.6K 8K 1 ~ 4094 Up to 256 Groups 8*10/100/1000BaseTx (PSE: 30W/Port) auto negotiation speed, Full/Half duplex mode, and
Flow Control Transfer Rate Packet Buffer Jumbo Frame MAC Table Size VLAN Group IGMP Group Port Interface Ethernet Port	IEEE 802.3x for full duplex mode, back pressure for half duplex mode 14,880pps for 10Base-T Ethernet 148,800pps for 100Base-T Fast Ethernet 1,488,000pps for Gigabit Ethernet 4 Mbits 9.6K 8K 1 ~ 4094 Up to 256 Groups 8*10/100/1000BaseTx (PSE: 30W/Port) auto negotiation speed, Full/Half duplex mode, and auto MDI connection
Flow Control Transfer Rate Packet Buffer Jumbo Frame MAC Table Size VLAN Group IGMP Group Port Interface Ethernet Port	IEEE 802.3x for full duplex mode, back pressure for half duplex mode 14,880pps for 10Base-T Ethernet 148,800pps for 100Base-T Fast Ethernet 1,488,000pps for Gigabit Ethernet 4 Mbits 9.6K 8K 1 ~ 4094 Up to 256 Groups 8*10/100/1000BaseTx (PSE: 30W/Port) auto negotiation speed, Full/Half duplex mode, and auto MDI connection 2*100/1000 SFP Slots for Fiber
Flow Control Transfer Rate Packet Buffer Jumbo Frame MAC Table Size VLAN Group IGMP Group Port Interface Ethernet Port Fiber Port Wavelength RS232 Serial	IEEE 802.3x for full duplex mode, back pressure for half duplex mode 14,880pps for 10Base-T Ethernet 148,800pps for 100Base-T Fast Ethernet 1,488,000pps for Gigabit Ethernet 4 Mbits 9.6K 8K 1 ~ 4094 Up to 256 Groups 8*10/100/1000BaseTx (PSE: 30W/Port) auto negotiation speed, Full/Half duplex mode, and auto MDI connection 2*100/1000 SFP Slots for Fiber Refer to SFP Modules 1*RS232 in RJ45 connector with console cable,
Flow Control Transfer Rate Packet Buffer Jumbo Frame MAC Table Size VLAN Group IGMP Group Port Interface Ethernet Port Fiber Port Wavelength RS232 Serial Console Configuration	IEEE 802.3x for full duplex mode, back pressure for half duplex mode 14,880pps for 10Base-T Ethernet 148,800pps for 10Base-T Fast Ethernet 1,488,000pps for Gigabit Ethernet 4 Mbits 9.6K 8K 1 ~ 4094 Up to 256 Groups 8*10/100/1000BaseTx (PSE: 30W/Port) auto negotiation speed, Full/Half duplex mode, and auto MDI connection 2*100/1000 SFP Slots for Fiber Refer to SFP Modules 1*RS232 in RJ45 connector with console cable, 115.2Kbps, 8,N,1

Protection	
Overload Current	Present
Power Reverse Polarity	Present
CPU Watchdog	Present
Network Cable	10Base-T: 2-pair UTP/STP Cat. 3, 4, 5 cable; 100Base-TX: 2-pair UTP/STP Cat 5 cable. EIA/TIA-568 100-ohm (100m) 1000BaseTX: UTP/STP Cat.5/5E cable; EIA/TIA-568 100-ohm (100m)
Mechanical Characteri	stics
Housing	Metal, IP30 rated
Dimensions	54 x 142 x 99 mm
Weight	Unit: 2.4 lbs Shipping: 3.2 lbs
Mounting	DIN-Rail; Wall-mount (Optional)
Power Requirement	
Input Voltage	48~55VDC Redundant Input
Power Connection	1 removable 6-contact terminal block
PoE Power Output	25W/port @ 48VDC power input 30W/port @ 51~55VDC power input
Power Consumption	15 Watts (no PD included) 215 Watts @ 48VDC 255 Watts @ 51~55VDC
Environmental Limits	
Operating Temperature	STD: -10° to 70°C EOT: -40° to 75°C
Storage Temperature	-40°~85°C
Ambient Relative Humidity	5 to 95%, (Non-condensing)
Regulatory Approvals	
EMI	FCC Class A
EMS	IEC61000-4-2,3,4,5,6,8 IEC61000-6-2,4
Free Fall	IEC60068-2-32
Shock Vibration	IEC60068-2-27 IEC60068-2-6
Green	RoHS Compliant
	FCC, CE, UL 61010-1, 61010-2-201,
Certifications	NEMA TS2
Warranty	5 Years

ORDERING INFO

LMP-1002G-SFP	10-Port Industrial Gigabit PoE+ Managed Ethernet Switch, w/8*10/100/1000Tx (30W/Port) and 2*100/1000 SFP Slots
LMP-1002G-SFP-T	10-Port Industrial Gigabit PoE+ Managed Ethernet Switch, w/8*10/100/1000Tx (30W/Port) and 2*100/1000 SFP Slots; EOT: -40° to 75°C
Optional Accessorie	es
MDR-60-48	60 Watt Industrial Slim Single Output DIN-Rail Power Supply – 48VDC / 1.25 Amps
DR-75-48	75 Watt Industrial Single Output DIN-Rail Power Supply – 48VDC / 1.6 Amps
DR-120-48	120 Watt Industrial Single Output DIN-Rail Power Supply – 48VDC / 2.5 Amps
SDR-240-48	240 Watt Industrial Slim High-Efficiency Single Output DIN-Rail Power Supply – 48VDC / 5.0 Amps



SFP-M-T	1 Gigabit Fiber SFP Transceiver, Multi Mode 550M / LC / 850nm, -40°~85°C
SFP-S10-T	1 Gigabit Fiber SFP Transceiver, Single Mode 10KM / LC / 1310nm, -40°~85°C
DIN-RACK-2U	DIN-Rail to 19" Rack Mount Adapter for all DIN-Rail Mountable Products, 2U Height